How to Start Using Priority Intelligence Requirements (PIRs) on a Budget

Josh Darby MacLellan
Josh@feedly.com


Core problem uniting CTI

Mounting pressure to do more with less time, budget, and headcount





How to Start Using Priority Intelligence Requirements (PIRs) on a Budget



Overview

Day 1-30
Project setup

Day 31-60
Process runthrough

Iterate and repeat

Day 1-30

Project setup

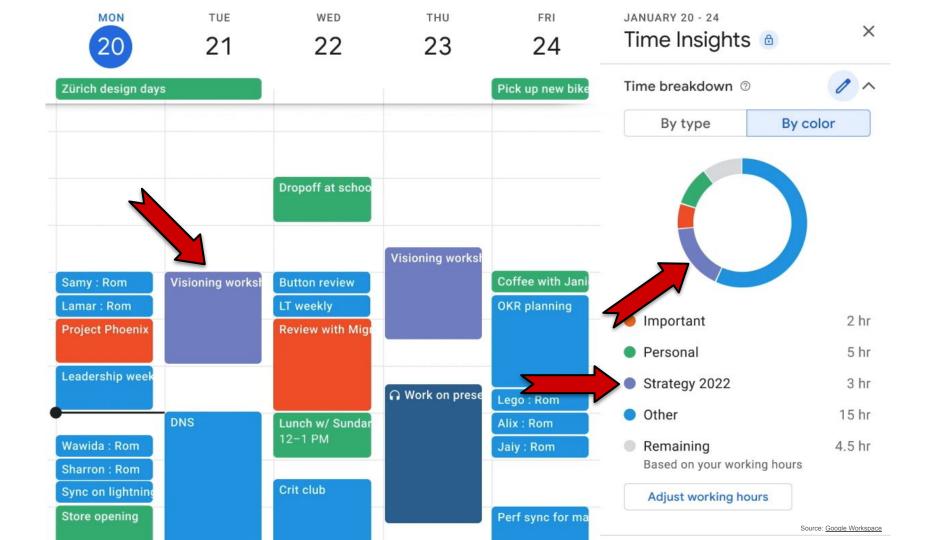


Stakeholder interview benefits

- 1 Tap into experience
- 2 Relationship-building mechanism
- 3 We don't know what we don't know

A system to track time investment





Win leadership's approval

The Case for Implementing Priority Intelligence Requirements

Priority Intelligence Requirements (PIRs) a set of mission critical topics that stakeholders need intelligence on to inform their decision-making. Here are some of the key benefits:

Benefits for the CTI Team

- Provides clear direction and focus [1]
- Allows efficient allocation of limited resources [2]
- Enables effective prioritization [3]
- Provides metrics to demonstrate value 4

Benefits for Stakeholders

- Aligns intelligence collection to their needs [5]
- Provides visibility into relevant threats [6]
- Enables stakeholder participation [7]

Benefits for the Business

- Focuses limited resources on critical threats [8]
- Provides intelligence tailored to the organization [9]
 - Demonstrates return on investment [8]

In summary, PIRs enable CT1 teams to provide maximum value to stakeholders while efficiently allocating limited resources. This ultimately translates to better security outcomes and demonstrated R01 for the business. I would be happy to discuss this further and address any additional questions or concernes.



The Case for Implementing Priority Intelligence Requirements

Priority Intelligence Requirements (PIRs) a set of mission critical topics that stakeholders need intelligence on to inform their decision-making. Here are some of the key benefits:

Benefits for the CTI Team

- Provides clear direction and focus [1]
- Allows efficient allocation of limited resources [2]
- Enables effective prioritization [3]
- Provides metrics to demonstrate value [4]

Benefits for Stakeholders

- Aligns intelligence collection to their needs [5]
- Provides visibility into relevant threats 6
- Enables stakeholder participation [7]

Benefits for the Business

- Focuses limited resources on critical threats [8]
- Provides intelligence tailored to the organization <a>[9]
- Demonstrates return on investment [8]

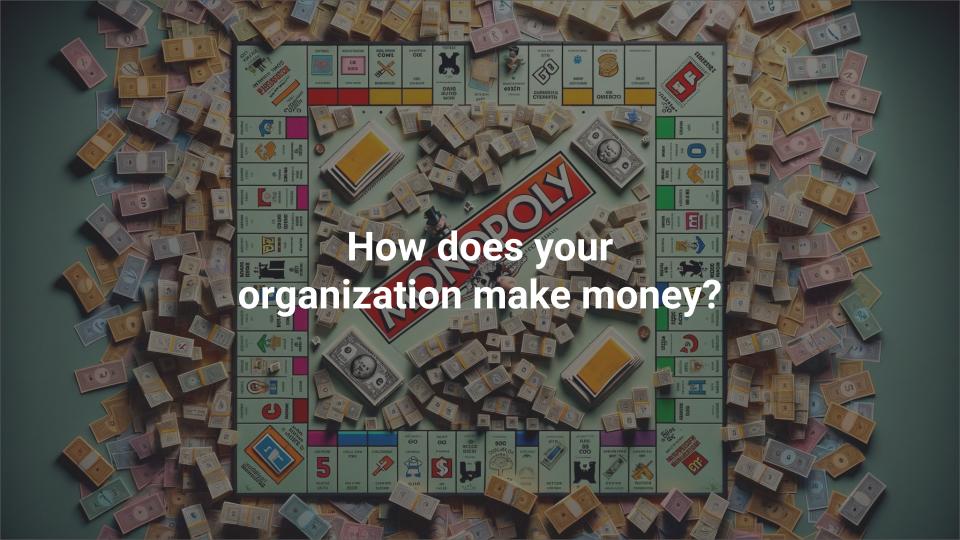
In summary, PIRs enable CTI teams to provide maximum value to stakeholders while efficiently allocating limited resources. This ultimately translates to better security outcomes and demonstrated ROI for the business. I would be happy to discuss this further and address any additional questions or concerns.

Research your organization

"If you understand your business, you'll understand your stakeholders"

- A famous person

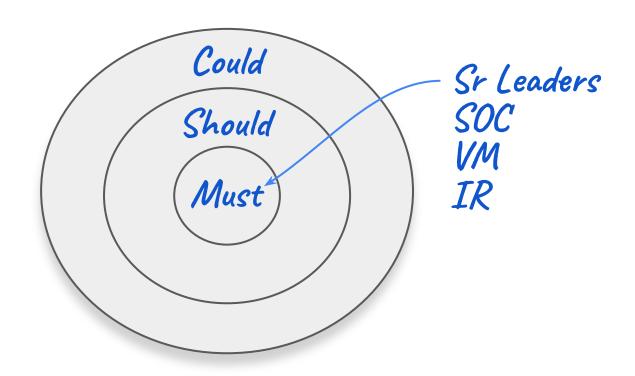








Map your stakeholders



Map PIR process in prep for first run through

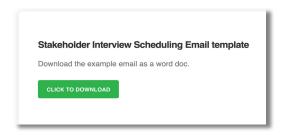





Day 31-60

Process runthrough

Book first stakeholder interview

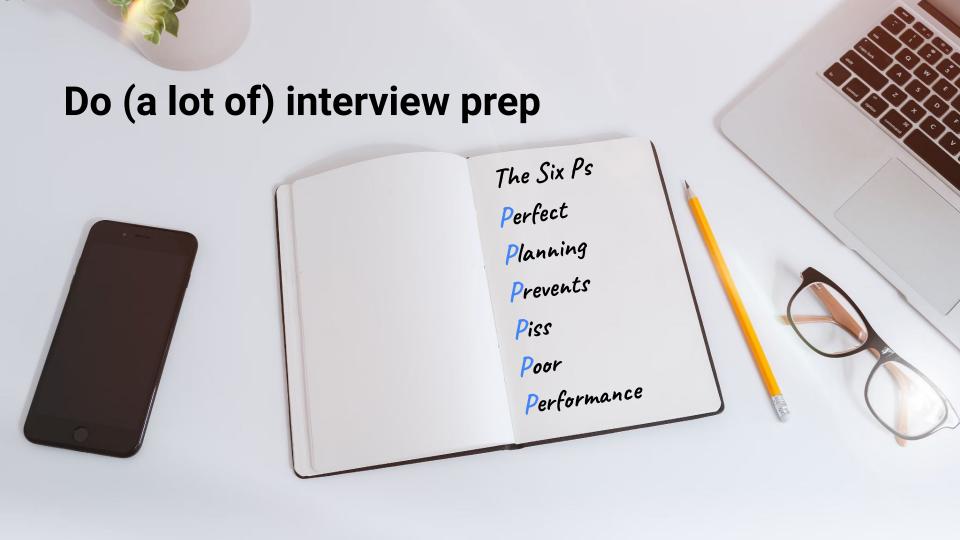














Section 2: Intelligence support

Record the use-cases requiring intelligence support and deliverables. Ask your stakeholder the following questions:

- Generally, what intelligence information do you need to do your job? What keeps you up at night?
- 5. What is your success criteria? How will you be satisfied with the intelligence support we provide you?
- 6. What use cases do you need intelligence support for?

check all that apply

- Network and endpoint protection
- Penetration testing and attack emulation
- Vulnerability and patch management
- Insider threat
- □ Threat hunting
- Risk and compliance
- Fraud
- Identity management
- Other:
- 7. What type of product/service do you prefer for intelligence support?

check all that apply

- ☐ Formal Report
- Regular Briefing
- IOC feed data
- On demand requests for information (RFI)
- Other:
- 8. How do you prefer to submit requests for information (RFI) to us?

Tailor questions

What is your top concern related to cyber threats that could affect your team's operations?

What are the most critical assets that your team needs to have protected?

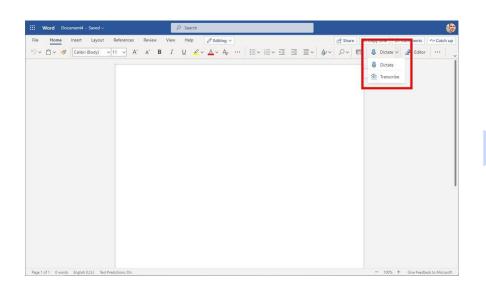
How would you ideally like to receive intelligence?

E.g. via email, Slack/Teams, briefings, video call, etc.

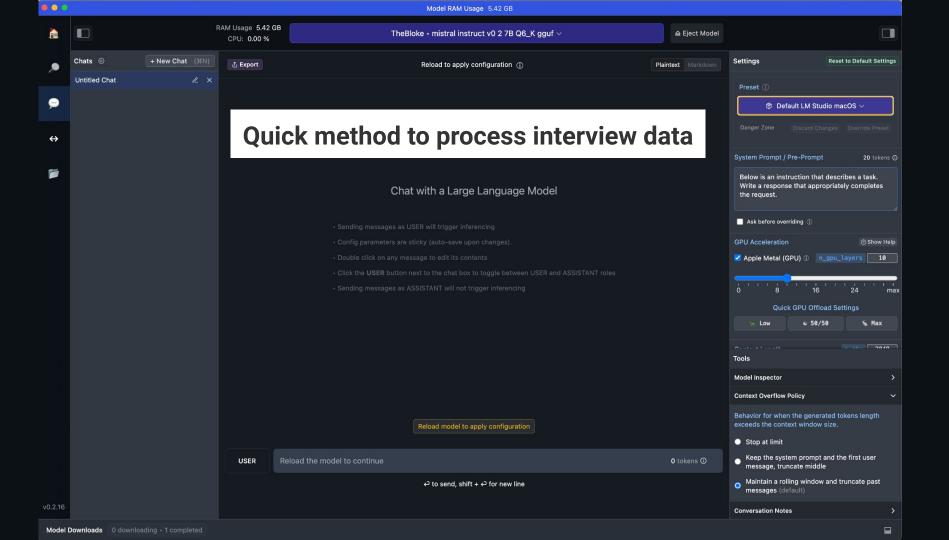
Additional example questions



How to go hands free







What makes a good PIR question?

Singular question

Intel answerable

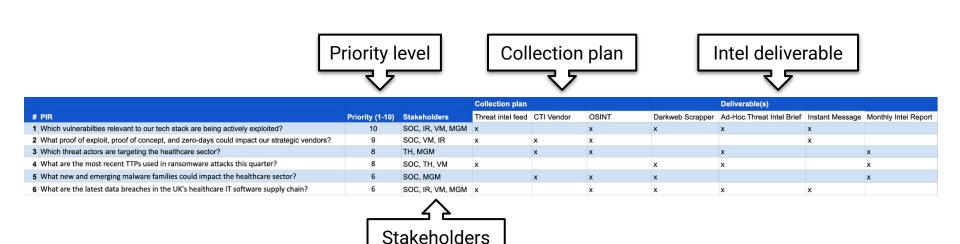
Specific

Time-sensitive

Support decisions



Document PIRs in simple spreadsheet



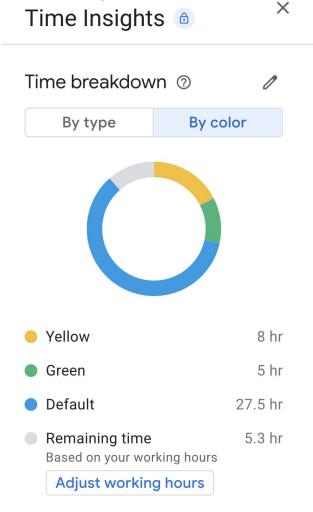


Day 61-90

Iterate and repeat

Self-reflect, analyze cost, and improve process

- What did you do well, ok, and badly?
- What took up most time?
- How many stakeholders do you have the capacity to collect PIRs from?
- How can we track ROI?



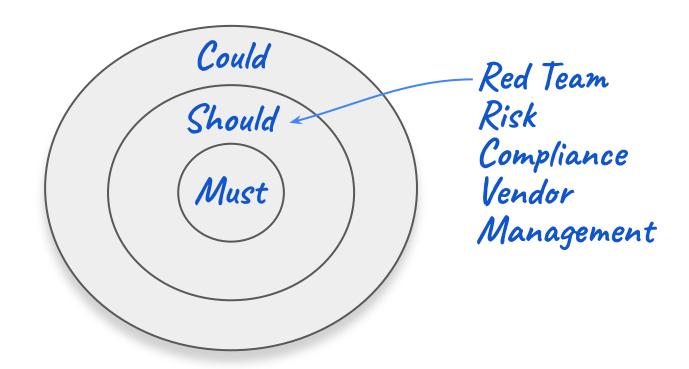
MAR 18 - 24, 2024

Gather and action feedback improve process again





Then expand...



Recap on Day 1-90

Day 1-30: Project setup

- 1. Set up system to track time
- 2. Present business case to leadership for approval
- 3. Research organization, threats, and stakeholders
- 4. Document process in prep for first runthrough

Day 31-60: Process runthrough

- 5. Book first stakeholder interview
- 6. Do a lot of interview prep
- 7. Tailor questions
- 8. Go hands free during the interview
- 9. Process the interview data with LLMs
- 10. Document PIRs in simple spreadsheet
- 11. Share the PIRs and intel deliverable prototypes

Day 61-90: Iterate and repeat

- 12. Self-reflect, analyze cost, and improve process
- 13. Gather and action feedback, improve process again
- 14. Run through process with VIP stakeholder
- 15. Expand PIR collection to more stakeholders

Questions?



Josh Darby MacLellan

Josh@feedly.com

www.linkedin.com/in/josh-darby-maclellan/