

Cisco's Security Dojo: Raising the Application Security Awareness of 20,000+

Chris Romeo, Security Journey; formerly of Cisco Systems

Chris Romeo @edgeroute

- Chris Romeo, CEO / Principal Consultant
- 20 years security experience
- 5 years leading the Cisco SDL & Cisco Security Ninja programs
- Speaker at RSA, AppSec USA,
 & ISC2 Security Congress





Would you believe we reached > 30K people with...

- A four person core team?
- A budget of less than 50K?
- A program created in 6.5 months?
- A non-mandatory program?



My Commitment

- Share the Cisco Security Dojo story
- Demonstrate our concept
 - Content, Metaphor, Recognition
- Show the systems
- Share the secrets of Cisco's success

Once upon a time...



Security Development Conference
MAY 15-16, 2012 | WASHINGTON, DC

The Problem Space (2012)

- Cisco does not have a comprehensive, end-to-end security training program for Engineering
- Current security IQ is inconsistent with Cisco's desire to be industry leaders in secure product development
- Many engineers do not know how to use CSDL to prevent product security flaws
- Engineers are not aware of how threats continue to increase, both in complexity and depth, and apply to their products



Most employees view training as medicine or worse, as punishment.

Denise D. Ryan

https://flic.kr/p/53Kyr8

1. Knowledge



Application
Security
Awareness



3. Action

2. Historical

PSIRT



Cisco Security White Belt

Learning



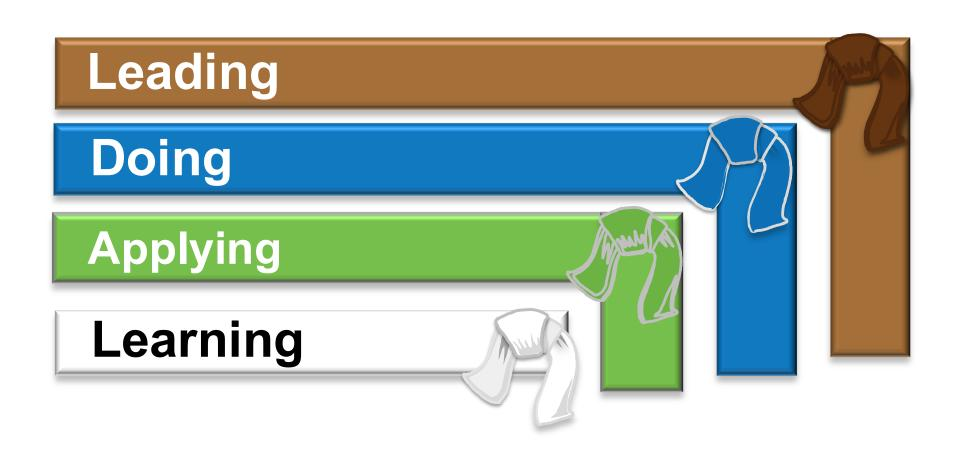
Cisco Security Green Belt



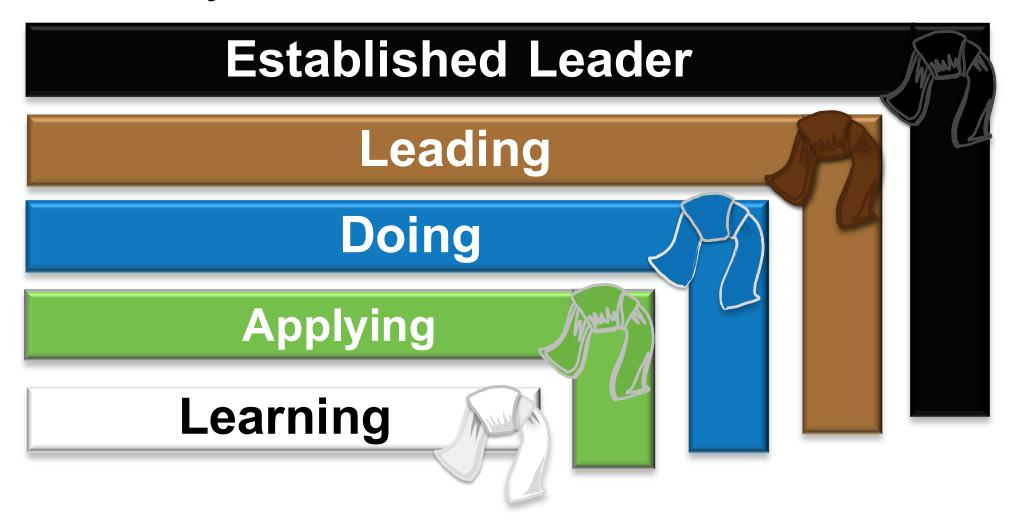
Cisco Security Blue Belt




Cisco Security Brown Belt



Cisco Security Black Belt









Recognition



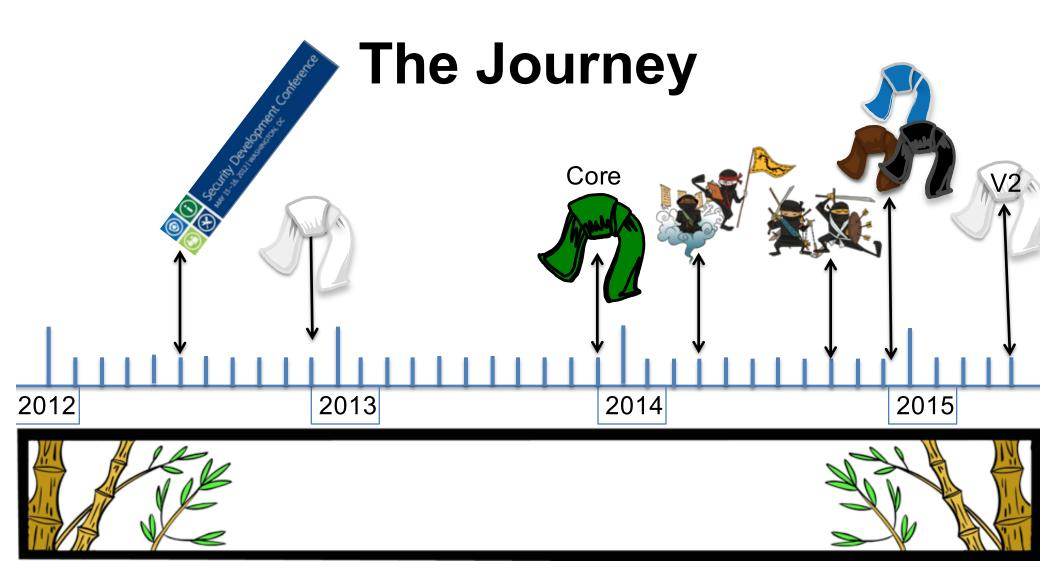














Cisco Security White Belt

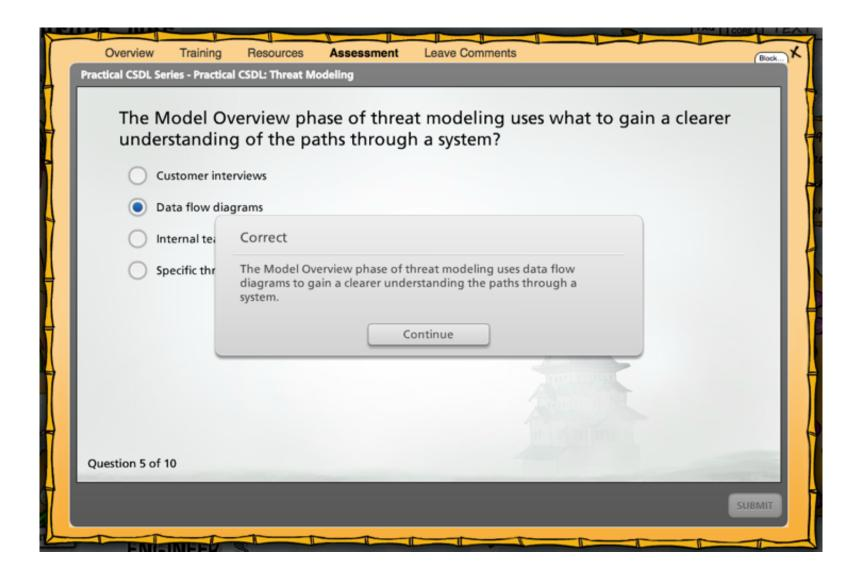
Foundational

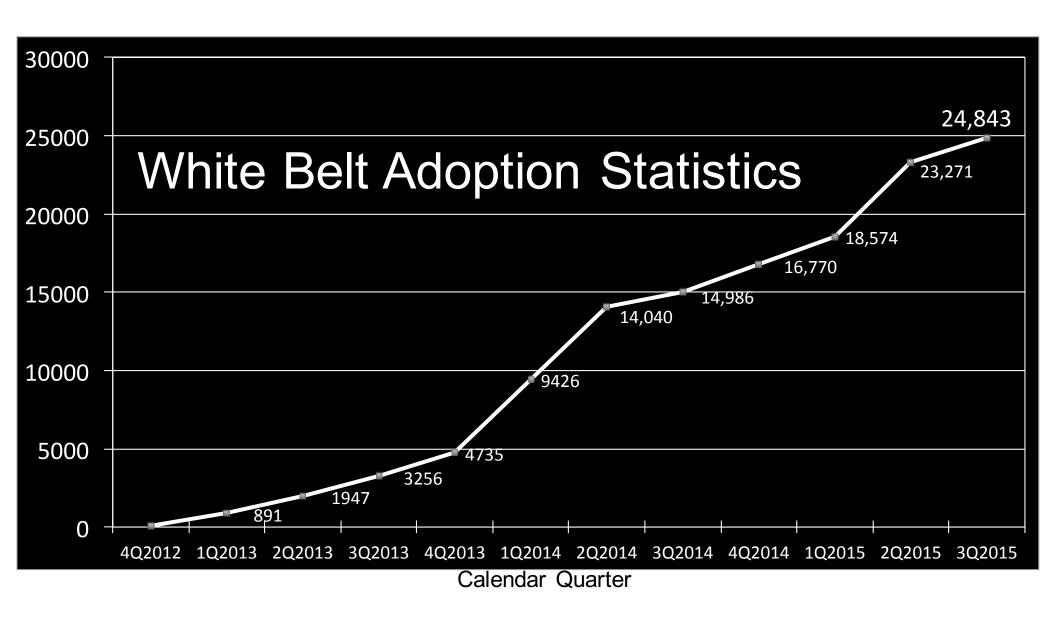
- Being a Trustworthy Company
- Security Vocabulary
- Security Business
- Public Sector
- Attacks & Attackers
- Security Myths
- Customer Data Protection
- Intro to CSDL
- PSIRT
- Intellectual Property
- Supply Chain
- Cisco Security Story

Advanced


- Input Validation
- Resource Exhaustion
- Authentication
- Authorization
- Configuration
- Information Leakage
- Hardware
- Cryptography



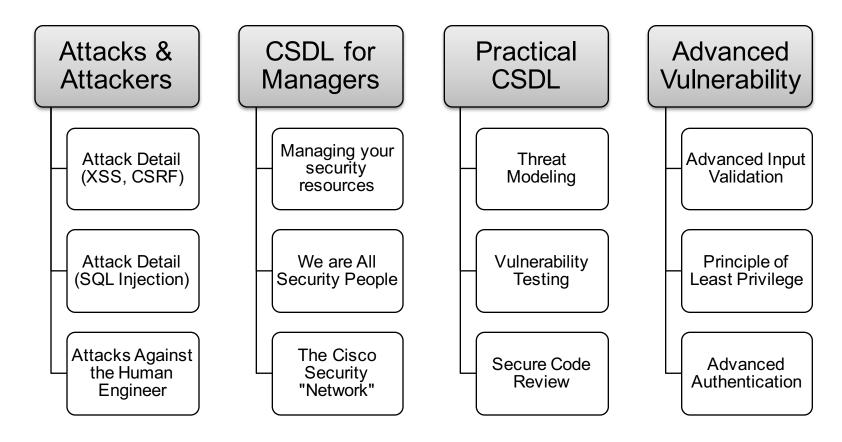




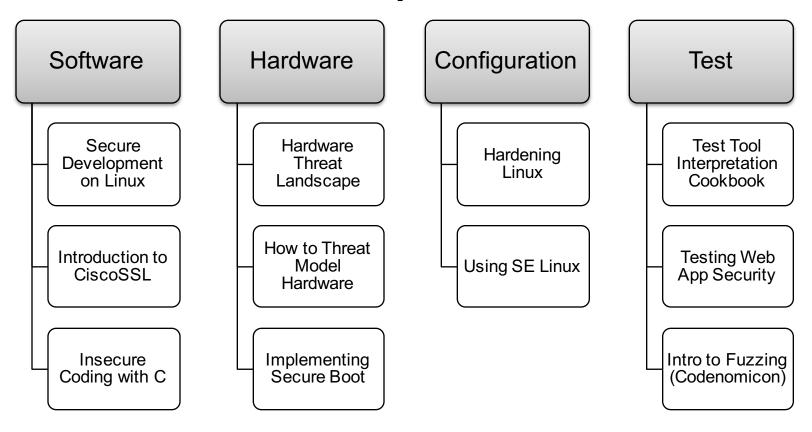
Cisco Security Green Belt



Green Belt Core Content



Green Belt Content – Role Specific



Level 3 Behavior Change: So What?

Behavior	Average Behavior Gap	Percentage of Behavior Increase	Average Confidence Level
Plan and allocate sufficient time for the required CSDL mandated activities	23	58%	78%
Instill a Hacker Mindset in your team's approach to development & testing.	25	51%	78%
Ensure team's knowledge of attack mechanisms in topics relevant work.	23	46%	77%
Execute the mandated CSDL elements in the CPDM Lifecycle in your projects?	21	46%	79%
Ensure that team has "Built security in from the start".	22	46%	75%
Team implements Attack Tools during the development, testing and/or deployment processes	13	36%	68%
Ensure that Threat Modeling takes place	15	33%	71%
Ensure that PSB Gap Analysis takes place?	17	33%	82%
Ensure that team acts in a way that protects Cisco from Social Engineering attacks?	15	27%	73%
Ensure registering Third Party components in IP Central	11	17%	80%
Average	19	39%	76%

L3 Behavior Change: So What (SW Eng)?

Behavior	Average Behavior Gap	Percentage of Behavior Increase	Average Confidence Level
In what percent of your development efforts does your team perform Threat Modeling as part of the product development?	21	53%	67%
How likely were/are you to respond quickly to CIAM alerts to determine if your product is vulnerable to a 3rd-party vulnerability?	25	52%	77%
In what percent of code reviews are security considerations included (for example overflows, cross-site scripting, vulnerabilities, etc)?	22	50%	76%
Rate your success in leveraging CiscoSSL for your product releases.	19	49%	78%
In what percent of your development does your team actively consider which data needs to be stored, the sensitivity of the data, and how data could be misused?	22	45%	79%
In what percent of your development does your team sanitize or encode inputted data before outputting to another component or function?	20	40%	78%
In what percent of your development does your team take advantage of available Run-time Protections to reduce occurrence and impact of buffer overflows?	16	35%	74%
How likely is your team to make sure that the web server of our released products do not run as admin/root user?	19	33%	76%
How likely is your team to make sure that you do NOT write your own security algorithms (i.e. uses Cisco or industry standards)?	17	27%	80%
In what percent of your development does your team consider memory/resource allocation during error conditions in your product?	15	27%	76%
In what percent of your development does your team use parameterized queries using bound, typed parameters in our application to avoid SQL injection?	13	25%	80%
Average	19	39%	76%

Advanced Belts



Complete activities, earn points, and achieve your next belt!

Activities for Blue, Brown, & Black



- A security tool or process
- Partnerships
- Security community



- Security issue analysis
- Participate in security committee
- Design / develop security feature



- Taking a security course
- Mentor
- Teach a course
- Deliver presentations

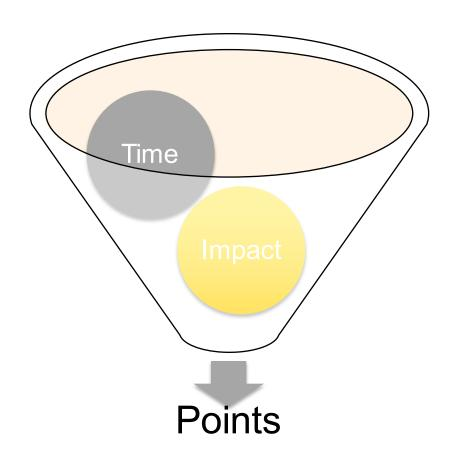




- A security feature
- A security test
- CSDL process
- Security strategy

Levels and Impacts

40	Level 4
25	Level 3
15	Level 2
\\((5	Level 1



Tracking Wiki

- Sample Entries
 - Build a Security Tool or Process Level 1
- . Begin Copying from Here for Your Template
 - FORGE
 - Build a Security Tool or Process Level X
 - Create a Security Community Level X
 - Partnerships Level X
 - TEACH
 - Deliver Presentations Level X
 - Mentor Level X
 - . Taking a Course Level X
 - . Teach a Course Level X
 - RESEARCH
 - Design / Develop New Security Features Level X
 - · Participate in Security Committee Level X
 - · Security Issue Analysis Level X
 - IMPLEMENT
 - A Security Feature and Corresponding Test Level X
 - CSDL Process Level X
 - · Security Strategy Level X

FORGE

Build a Security Tool or Process - Level X

Description:

Collateral URL (e.g. EDCS link):

Date Completed:

Total Hours for this Activity:

Create a Security Community - Level X

Description:

Collateral URL (e.g. EDCS link):

Date Completed:

Total Hours for this Activity:

Partnerships - Level X


Description:

Collateral URL (e.g. EDCS link):

Date Completed:


Total Hours for this Activity:

Cumulative Points by Belt



Activity	Total
Taking a Course	581
Deliver Presentations	338
Build a Security Tool or Process	265
A Security Feature and Corresponding Test	232
Security Issue Analysis	189
CSDL Process	181
Mentor	165
Participate in Security Committee	144
Partnerships	143
Create a Security Community	114
Security Strategy	102
Teach a Course	77
Design / Develop New Security Features	76
Total	2607

The Tidal Wave of Security Culture Change



The Cisco Security Dojo





Welcome to the Cisco Security Dojo

Do you have what it takes to confront the challenges of securing your product for today and beyond?

As John Chambers has stressed, product security is everyone's responsibility. Individuals interested in, or tasked with, securing Cisco's product portfolio are invited to distinguish and elevate their security expertise from among their peers by becoming a Cisco Security Ninja.

The Cisco Security Ninja Program confirms lessons learned and challenges participants to reach for higher degrees of competence and proficiency in product security. The program offers four distinct best levels, each non-increasing your security knowledge and furthering your career at Cisco. As your skills grow and you move through the program, you will confinue to improve the security of Cisco products.

- The White Belt is the first step in your journey. Just like attaining a Black Belt in martial arts, improving your security skills requires effort, discipline, and dedication. Choose your White Belt path (Advanced or Foundational), take each modules and the assessment to receive your White Belt.
- Once you achieve your Green Belt, you will have the ability to apply general security principles, techniques, and implement role-specific CSDL elements. As you attain your Brown Belt, you will lead and deliver on projects to improve product security and mentor other engineers in increasing Security IQ.
- Reaching your Black Belt recognizes you as a security leader. You will provide ongoing, significant contributions both internally at Cisco and externally in the industry.
- . Security Ninja FAQs can be accessed here.

We look forward to seeing you receive your Black Belt in the Cisco Security Dojo.

P.S. Remember to use your Security Ninja skills only for good; not for evil.

The Ninja Metapho

The Security Ninja Program utilizes a metaphor connecting product security education to martial arts skill development. Through knowledge transfer, both defense skills are acquired and practiced – teaching how to identify threats and mitigate them.

The "hirja" character has been chosen due to common recognition globally and particularly the contemporary portrayal of the ninja as an agite and disciplined individual with defensive skills. We need every engineer to build competency in security knowledge, nutrived in a community of continuous learning. In some cases, our engineers will need to think like an attacker in order to create southons that will thort-end threats. Through discipline, floous, mentoring, and direct practice, thirja-like skills grow to the next level of competency. White the Program features Ninjas, the team utilized a fastion of martial arts parallels, speaning practices in multiple weatern and easiern cultures.

The intention of this program is to highlight the discipline, knowledge and control that is commonly associated with the attainment of the next level of skills (bet) in martial arts training, in the Program, wise and experienced Claco subject matter experts (like Ninja Masters) guide the developing students in application program of the program of t

Please Read

- Cisco Security White Belt Foundational targeted towards those in sales, operations, marketing, HR, legal, finance and manufacturing and supply chain roles.
- Clsco Security White Belt Advanced *- intended for those that touch the product lifecycle, including engineers, technical leaders, architects
 and product managers. The Advanced curriculum goes into more technical detail, and is for all engineers, even if not in the Engineering
 organization. This is comparable to the current White Belt offering with a few updated modules.

• IMPORTANT: If you are an Engineer, or involved in the product lifecycle, you NEED to take the Cisco Security White Belt Advanced. People who want to continue on the Ninja journey and take the Green, Blue, Brown and Black Belt courses MUST take Cisco Security White Belt Advanced. If you already have taken the original White Belt course, this counts the same as the new White Belt Advanced. Managers and Directors are expected to take the same level of training as their most advanced employees.

Begin your Training White Belt Foundational Register and begin training White Belt (Pick One) White Belt Advanced Register and begin training Green Bell Dec. 2013 Register and begin training Blue / Brown / Black Nov. 2014 Register and begin training Recognition View List of Current Instructions for adding your badge to Directory and IWE Cisco Security Ninja Certificates and Lanyards Form

Security Insights Dashboard

Organization	Security	Security Officers	White Belts (24-72 Hrs delay)				
Organization	Advocates		# Foundl	# Adv	#	Regular	All
►	339	101	2695	21870	23547	25.1%	16.9%

Green Belts		Advanced Belts			
#	Regular	All	Blue	Blue Brown	
1845	2.3%	1.3%	59	19	43

Secrets of Success

Secret of Success #1: 20 Minute Modules

 Keep each module to 20 minute maximum, but 10 is even better.

Application: Argue about the required content, then edit and reduce it, and ensure your production team understands the time constraints and keeps you honest!

Secret of Success #2: Subject Matter Expertise

- Collaborative pool of subject matter experts include them in content creation & recording
 - Application: Start with a small pilot and invite well known security people from your organization to partner in creating a module

contributors

contributors

Application: If your org is smaller, find 1-5 key partners

Secret of Success #3: Recognition

• The 3 R's: Recognition, Recognition, Recognition

 Application: Analyze your organization and create a recognition program using all your available corporate assets

Secret of Success #4: Gone Viral

Viral nature of training

 Application: Build recognition processes to encourage your program to go viral; communicate with each manager when a team member earns a belt.

Secret of Success #5: Hire Instructional Design Help

Test questions are HARD to write

 Application: Use expert, Instructional Designers for creation of assessments

Secret of Success #6: Competition

Built in competition amongst teams and Exec's

 Application: Exec's are competitive; build a dashboard that publicizes the statistics of each exec (number of belts, percentage).

Secret of Success #7: Break All the Rules

 Did not know the rules of classical learning & development, so we didn't follow them

 Application: Avoid "we always do training this way", or "this is how the experts say to do it". Be creative and have fun. If you are having fun delivering, people will enjoy consuming.

Secret of Success #8: Creative People

 Creative video team (Cisco TV) that "gets" our concept and helps us to capture it

 Application: Partner with creative people that understand your vision and will help you to achieve it

Secret of Success #9: Executive Buy-In

Senior Executive buy-in

 Application: Pilot first, build momentum, and then ask for the world

Secret of Success #10: Gamification

 The interface is setup like a game, allowing learners to achieve and receive visual feedback.

 Application: Realize the importance to current generation of learners, be creative, make an interface that you would like to use

Secrets of Success: Summary

- 1. 20 Minute Modules
- 2. Subject Matter Expertise
- 3. Recognition
- 4. Gone Viral
- Hire Instructional Design Help

- 6. Competition
- 7. Break All the Rules
- 8. Creative People
- 9. Executive Buy-In
- 10.Gamification

Security is a Journey



23,620 25.2 % of regular Cisco

employees

59.2 % of

Eng

employees

Mary

3916 Green Belts
3478 Unique
Learners
Software – 2024
Manager – 946
Test – 804
Hardware - 142



174 Blue Belts



55 Brown Belts



55 Black Belts

Conclusions

- Application Security Awareness
 - Knowledge, Historical, Action
- Not a blue print, but an example to learn from
 - Each culture is different, each company is different
 - Content, Metaphor, and Recognition
- Call to Action: You can build this for your company

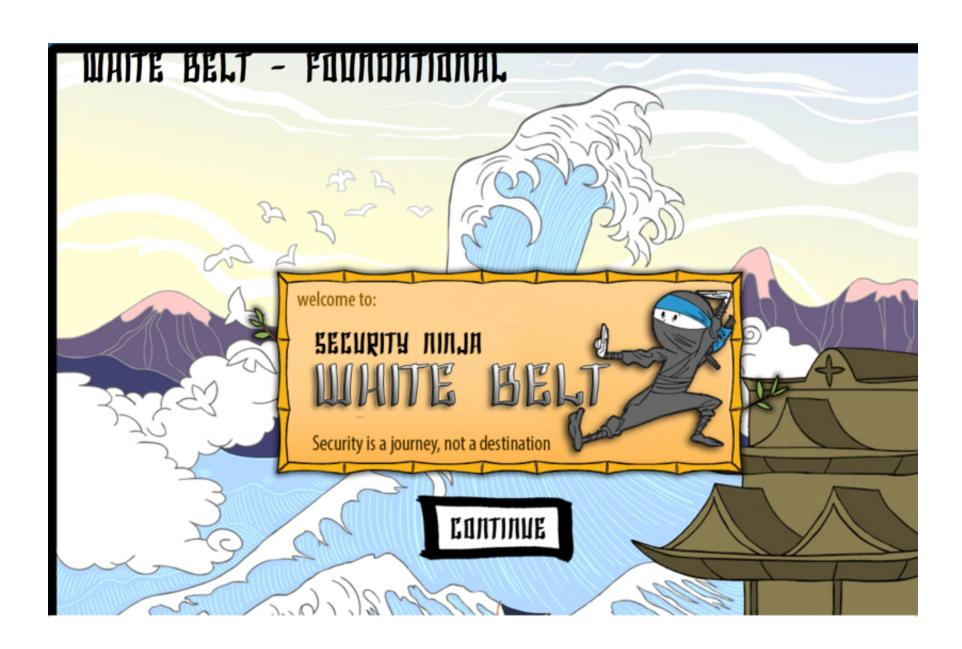
Resources


- http://blogs.cisco.com/security/the-cisco-securitydojo
- Sample Module, highlighting our content approach
 - https://cisco.box.com/Cisco-Security-Ninja-Sample
- Single Module focused on Net / Sec Eng
 - https://cisco.box.com/Cisco-Ninja-Net-Eng
- Ninja Episode
 - http://www.cisco.com/go/tacsecuritypodcast

Questions & Answers

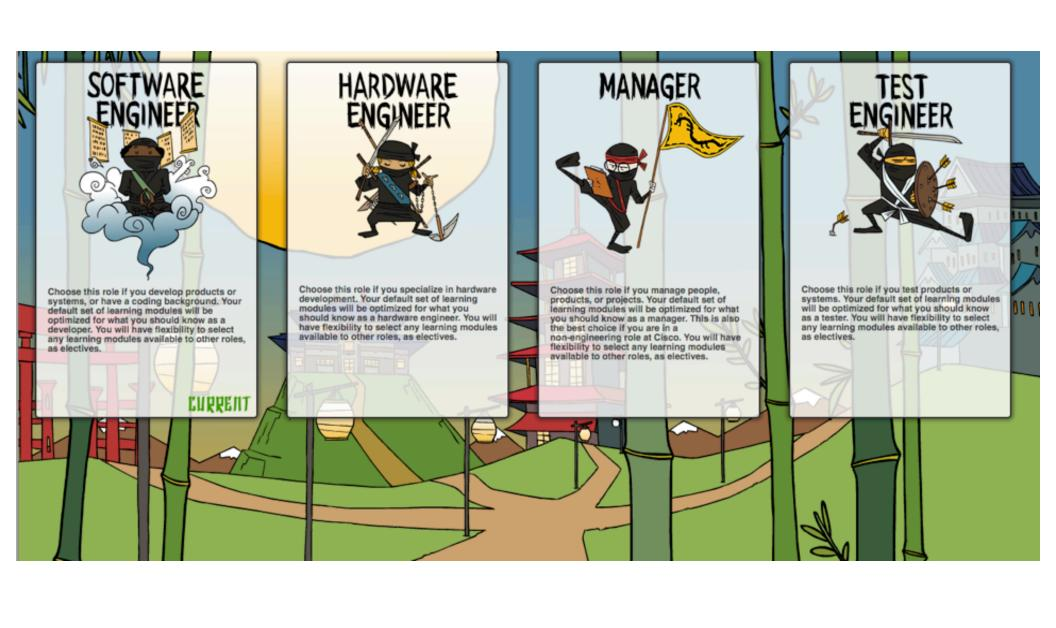
- Chris Romeo, CEO / Principal Consultant
- chris_romeo@securityjourney.com
- www.securityjourney.com
- (888) 637-5815
- @edgeroute



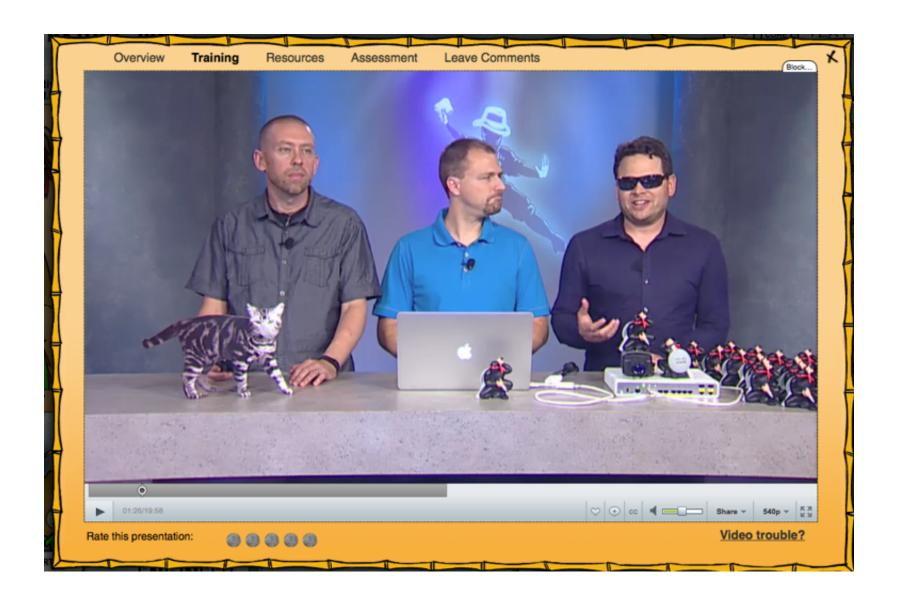


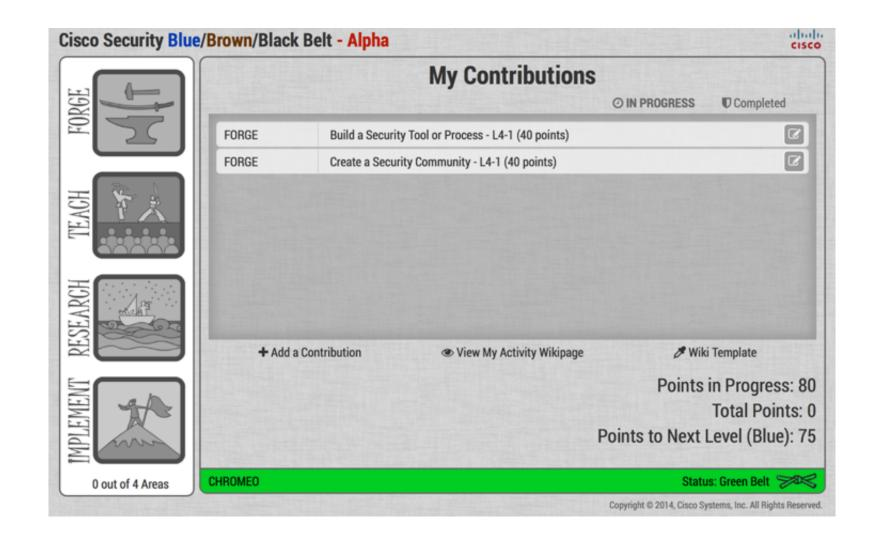












Thank you.

